2567 Valley View Ln, Dallas, TX 75234, United States | TX Registration #: TL2020031

DEA #: RP0607436 | ISO/IEC 17025:2017 Certificate #: 6400.01

iii Bluebonnet Labs

Sample Delta 8 THC Vape Cartridge - 1 ml SFV OG (CDT)


Sample ID:	BBL_3059	Matrix:	Distillate	Analyses Executed:	FULL PANEL
Company:	3Chi	Batch ID:	15Aug2022-CDT-SFV	Reported:	30 Aug, 2022
Phone:		Received:	18 Aug, 2022		
Address:	275 Medical Dr. 857 Carmel. IN	N 46082	- B-		
Email:	support@3chi.com		X		
Lab Notes: Results	reported for sample as received		ane.		
Cannal	oinoid Profile Ana	alysis	SON"	Sample F	hotography
	ug, 2022 Instrument HPLC-PDA easurement at 95% confidence le			150822-	

Cannabinoid Profile Analysis

Analyte	LOD (ppm)	LOQ (ppm)	Result %	Result (mg/g)	
Cannabidivarinic acid (CBDVa)	0.030	0.080	ND	ND	
Cannabidivarin (CBDV)	0.050	0.150	ND	ND	
Cannabidiolic acid (CBDa)	0.040	0.110	ND	ND	
Cannabidiol (CBD)	0.060	0.190	ND	ND	
Cannabigerolic acid (CBGa)	0.040	0.120	ND	ND	
Cannabigerol (CBG)	0.080	0.230	ND	ND	
Cannabinolic acid (CBNa)	0.080	0.250	ND	ND	
Cannabinol (CBN)	0.040	0.120	ND	ND	
Cannabichromenic acid (CBCa)	0.350	1.060	ND	ND	
Cannabichromene (CBC)	0.090	0.280	ND	ND	
Cannabicyclol (CBL)	0.210	0.640	ND	ND	
D9-Tetrahydrocannabinolic acid (THCa)	0.130	0.400	ND	ND	
D9-Tetrahydrocannabinol (D9-THC)	0.120	0.360	ND	ND	
Tetrahydrocannabivarinic acid (THCVa)	0.050	0.160	ND	ND	
Tetrahydrocannabivarin (THCV)	0.080	0.240	ND	ND	
D8-Tetrahydrocannabinol (D8-THC)	0.140	0.430	91.3257	913.26	
Total THC (THCa * 0.877 + THC)			ND	ND	
Total CBD (CBDa * 0.877 + CBD)			ND	ND	
Total CBG (CBGa * 0.877 + CBG)			ND	ND	
Total Cannabinoids			91.33	913.26	

Sample Photography





NR Not Reportable ND Not Detected N/A Not Applicable NT Not Tested LOD Limit of Detection LOQ Detected >ULOL Above upper limit of linearity CFU/g Colony Forming Units per 1 gram TNTC Too Numerous to Count





Scan the QR code to verify authenticity

Authorized Signature

Tchana

Dr. Archana R. Parameswar Laboratory Director 30 Aug, 2022 01:19:39 PM

Bluebonnet Labs | 2567 Valley View Ln, Dallas, TX 75234, United States | 214.903.4405 | ISO/IEC 17025:2017

 without the written es and batches indica al purposes . isis, unless in s tor ii "as re

prevent any disease. Results are All required LQC (Laboratory Qua ince criteria for ISO/IEC Regulati lity Control) same ses and met the accept

Bluebonnet Labs Certificate of Analysis

2567 Valley View Ln, Dallas, TX 75234, United States | TX Registration #: TL2020031

DEA #: RP0607436 | ISO/IEC 17025:2017 Certificate #: 6400.01

Bluebonnet Labs

HME - Heavy Metals Detection Analysis

Analyzed 25 Aug, 2022 | Instrument ICP-MS | Method TM-105

Analyte	LOD (ppb)	LOQ (ppb)	Result ug/g	Flag	Limit ug/g
Arsenic (As)	0.005	0.015	0		
Cadmium (Cd)	0.005	0.016	0		
Mercury (Hg)	0.004	0.013	0		
Lead (Pb)	0.075	0.224	0		

MIB - Microbial Testing Analysis

Analyzed 29 Aug, 2022 | Instrument PCR/ Plating (not A2LA accredited) | Method TM-109

Analyte	Limit (CFU/g)	Result CFU/g	Flag
Salmonella SPP		NEG	
Total Yeast & Mold		<10	
Aspergillus fumigatus		NEG	
Aspergillus flavus		NEG	
Aspergillus niger		NEG	
Aspergillus terreus		NEG	
Shiga toxin-producing Escherichia Coli		NEG	

MTO - Mycotoxin Testing Analysis

Analyzed 30 Aug, 2022 | Instrument Subcontracted | Method Subcontracted

Analyte	LOD (ppb)	LOQ (ppb)	Result ug/kg (ppb)	Flag	Limit ug/kg
Mycotoxin B1	0.000	0.010	N D		
Mycotoxin B2	0.010	0.030	N D		
Mycotoxin G1	0.010	0.020	N D		
Mycotoxin G2	0.010	0.040	N D		
Ochratoxin A	0.020	0.060	N D		
Total Mycotoxins			N D		

PES - Pesticides Screening Analysis

Analyzed 30 Aug, 2022 | Instrument Subcontracted | Method Subcontracted







Scan the QR code to verify authenticity. Authorized Signature

rchana

Dr. Archana R. Parameswar, Laboratory Director 30 Aug, 2022 01:19:39 PM

Bluebonnet Labs | 2567 Valley View Ln, Dallas, TX 75234, United States | 214.903.4405 | ISO/IEC 17025:2017

This report shall not be reproduced except in full, without the written approval of the lab. This report is for informational purposes only and should not be used to diagon prevent any disease. Results are only for samples and batches indicated. Results are reported on an 'as received' basis, unless indicated otherwise. All required LQC (Laboratory Quality Control) samples were included in the performance of these analyses and met the acceptance criteria for ISO/IEC Regulations.

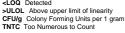
Bluebonnet Labs Certificate of Analysis

2567 Valley View Ln, Dallas, TX 75234, United States | TX Registration #: TL2020031

DEA #: RP0607436 | ISO/IEC 17025:2017 Certificate #: 6400.01

* Bluebonnet Labs

Analytes	LOD (ppb)	LOQ (ppb)	Result ug/g	Flag	Limit ug/g
Abamectin	0.110	0.330	N D		
Acephate	0.230	0.700	N D		
Acequinocyl	0.110	0.320	N D		
Acetamiprid	0.020	0.050	N D		
Aldicarb	0.020	0.050	N D		
Azoxystrobin	0.020	0.060	N D		
Bifenazate	0.010	0.030	N D		
Bifenthrin	0.020	0.060	N D		
Boscalid	0.060	0.170	N D		
Carbaryl	0.010	0.040	N D		
Carbofuran	0.010	0.020	N D		
Chlorantraniliprole	0.010	0.030	N D		
Chlorpyrifos	0.010	0.030	N D		
Clofentezine	0.010	0.040	N D		
Coumaphos	0.040	0.120	N D		
Cyfluthrin	2.320	7.020	N D		
Cypermethrin	0.370	1.130	N D		
Daminozide	0.550	1.650	N D		
Dichlorvos	0.050	0.140	N D		
Dimethoate	0.010	0.020	N D		
Dimethomorph	0.010	0.030	N D		
Ethoprophos	0.020	0.050	N D		
Etofenprox	0.010	0.040	N D		
Etoxazole	0.010	0.020	N D		
Fenhexamid	0.040	0.140	N D		
Fenoxycarb	0.020	0.060	N D		
Fenpyroximate	0.010	0.040	N D		
Fipronil	0.010	0.040	N D		
Fludioxinil	0.020	0.050	N D		
Flunicamide	0.010	0.030	N D		
Hexythiazox	0.010	0.020	N D		
Imazalil	0.060	0.170	N D		
Imidacloprid	0.040	0.110	N D		
Kresoxim-methyl	0.020	0.050	N D		
Malathion	0.010	0.030	N D		
Metalaxyl	0.010	0.020	N D		
Methiocarb	0.010	0.030	N D		
Methomyl	0.020	0.050	N D		
Mevinphos	0.020	0.180	N D		
Myclobutanil	1.190	3.610	N D		
Naled	0.030	0.080	N D		
Oxamyl	0.020	0.050	N D		
Paclobutrazole	0.020	0.060	N D		
Permethrin	0.080	0.260	N D		
	0.080	0.280	N D		
Phosmet Piperonyl butoxide	0.010	0.040	N D		
			N D		
Prallethrin NR Not Reportable ND Not Detected NA Not Applicable NT Not Tested LOD Limit of Detection LOQ Limit of Quantification	0.100	0.300			Authorized Signature Archana







Scan the QR code to verify authenticity.

Dr. Archana R. Parameswar, Laboratory Director 30 Aug, 2022 01:19:39 PM

Bluebonnet Labs | 2567 Valley View Ln, Dallas, TX 75234, United States | 214.903.4405 | ISO/IEC 17025:2017

"This report shall not be reproduced except in full, without the written approval of the lab. This report is for informational purposes only and should not be used to dia prevent any disease. Results are only for samples and batches indicated. Results are reported on an "as received" basis, unless indicated otherwise. All required LOC (Laboratory Quality Control) samples were included in the performance of these analyses and mut the acceptance criteria for ISO/IEC Regulations.

Bluebonnet Labs Certificate of Analysis

2567 Valley View Ln, Dallas, TX 75234, United States | TX Registration #: TL2020031

DEA #: RP0607436 | ISO/IEC 17025:2017 Certificate #: 6400.01

Bluebonnet Labs

Analytes	LOD (ppb)	LOQ (ppb)	Result ug/g	Flag	Limit ug/g
Propiconazole	0.070	0.220	N D		
Propoxur	0.010	0.030	N D		
Pyrethrin-I	0.020	0.060	N D		
Pyridaben	0.010	0.020	N D		
Spinetoram	0.230	0.690	N D		
Spinosyn A	0.010	0.020	N D		
Spinosyn D	0.000	0.010	N D		
Spiromesifen	0.050	0.140	N D		
Spirotetramat	0.010	0.030	N D		
Spiroxamine	0.010	0.030	N D		
Tebuconazole	0.010	0.030	N D		
Thiachloprid	0.010	0.030	N D		
Thiamethoxam	0.010	0.040	N D		
Methyl parathion	0.050	0.140	N D		
Diazinon	0.010	0.040	N D		
Trifloxystrobin	0.010	0.030	N D		
Chlordane	0.740	2.250	N D		
Chlorfenapyr	0.830	2.530	N D		
Pentachloronitrobenzene	0.060	0.170	N D		





Scan the QR code to verify authenticity. Authorized Signature

trchana 1

Dr. Archana R. Parameswar, Laboratory Director 30 Aug, 2022 01:19:39 PM

Bluebonnet Labs | 2567 Valley View Ln, Dallas, TX 75234, United States | 214.903.4405 | ISO/IEC 17025:2017

"This report shall not be reproduced except in full, without the written approval of the lab. This report is for informational purposes only and should not be used to diagn prevent any disease. Results are only for samples and baches indicated. Results are reported on an "as received" basis, unless indicated otherwise. All required LOC (Laboratory Outally Control) samples were included in the performance of these analyses and met the acceptance criteria for ISO/EC Regulations.

Bluebonnet Labs Certificate of Analysis

2567 Valley View Ln, Dallas, TX 75234, United States | TX Registration #: TL2020031

DEA #: RP0607436 | ISO/IEC 17025:2017 Certificate #: 6400.01

RES – Residual Solvent Analysis

Analyzed 25 Aug, 2022 | Instrument HS-GC/MS | Method TM-106



Analyte	LOD (ppm)	LOQ (ppm)	Result (ppm)	Flag	Limit ug/g
Propane	0.470	1.410	N D		
Butane	0.200	0.610	N D		
Methanol	0.070	0.230	N D		
Pentane	0.130	0.410	N D		
Ethanol	0.130	0.380	N D		
Ethyl ether	0.020	0.070	N D		
Acetone	0.060	0.180	N D		
Isopropyl alcohol	0.030	0.090	N D		
Acetonitrile	0.020	0.060	N D		
Methylene chloride	0.010	0.020	N D		
Hexane	0.030	0.080	N D		
Ethyl acetate	0.030	0.080	N D		
Chloroform	0.010	0.030	N D		
Benzene	0.010	0.030	N D		
1 2-Dichloroethane	0.010	0.030	N D		
Heptane	0.020	0.060	N D		
Trichloroethene	0.010	0.030	N D		
Toluene	0.010	0.020	N D		
Isobutane	3.900	11.820	N D		
Ethyl benzene	1.700	5.160	N D		
m p-Xylenes	0.010	0.030	N D		
o-Xylene	0.010	0.020	N D		

NR Not Reportable ND Not Detected N/A Not Applicable NT Not Tested LOD Limit of Detection LOQ Detected >ULOL Above upper limit of linearity CFU/G Colony Forming Units per 1 gram TNTC Too Numerous to Count





Scan the QR code to verify authenticity

Authorized Signature

trchana

Dr. Archana R. Parameswar, Laboratory Director 30 Aug, 2022 01:19:39 PM

Bluebonnet Labs | 2567 Valley View Ln, Dallas, TX 75234, United States | 214.903.4405 | ISO/IEC 17025:2017

"This report shall not be reproduced except in full, without the written approval of the lab. This report is for informational purposes only and should not be used to dia prevent any disease. Results are only for samples and batches indicated. Results are reported on an "as received" basis, unless indicated otherwise. All required LOC (Laboratory Quality Control) samples were included in the performance of these analyses and me the acceptance criteria for ISO/EC Regulations.

Bluebonnet Labs Certificate of Analysis

2567 Valley View Ln, Dallas, TX 75234, United States | TX Registration #: TL2020031

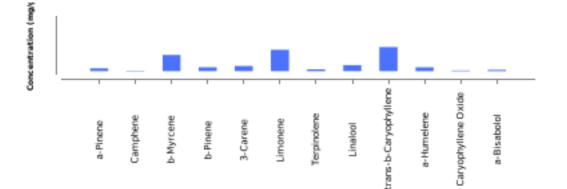
DEA #: RP0607436 | ISO/IEC 17025:2017 Certificate #: 6400.01

÷ Bluebonnet Labs

TER- Terpenes Analysis

Analyzed 29 Aug, 2022 | Instrument HS-GC/MS | Method TM-102

Analyte	LOD (ppm)	LOQ (ppm)	Result %	Result mg/g
a-Pinene	0.840	2.540	0.05	0.49
Camphene	0.940	2.850	0.01	0.08
b-Myrcene	1.080	3.260	0.28	2.8
b-Pinene	1.110	3.380	0.07	0.65
3-Carene	0.460	1.400	0.09	0.89
a-Terpinene	1.180	3.570	N D	N D
a-ocimene	0.240	0.710	N D	N D
Limonene	0.730	2.210	0.37	3.71
p-cymene	0.680	2.070	N D	N D
cis-b-Ocimene	0.680	2.050	N D	N D
Eucalyptol	1.500	4.530	N D	N D
y-Terpinene	0.570	1.720	N D	N D
Terpinolene	0.970	2.950	0.03	0.32
Linalool	1.830	5.550	0.1	1.02
Isopulegol	1.650	4.990	N D	N D
Geraniol	0.780	2.370	N D	N D
trans-b-Caryophyllene	0.910	2.760	0.42	4.16
a-Humelene	0.960	2.920	0.07	0.67
cis-Nerolidol	0.510	1.540	N D	N D
trans-Nerolidol	1.110	3.360	N D	N D
Guaiol	2.800	8.490	N D	N D
Caryophyllene Oxide	0.970	2.950	0.01	0.1
a-Bisabolol	2.500	7.560	0.02	0.23
Total Terpene Concentration			1.51	15.12



NR Not Reportable ND Not Detected N/A Not Applicable NT Not Tested LOD Limit of Detection LOQ Detected >ULOL Above upper limit of linearity CFU/G Colony Forming Units per 1 gram TNTC Too Numerous to Count





Scan the QR code to verify authenticity

Authorized Signature

trchana

Dr. Archana R. Parameswar, Laboratory Director 30 Aug, 2022 01:19:39 PM

Bluebonnet Labs | 2567 Valley View Ln, Dallas, TX 75234, United States | 214.903.4405 | ISO/IEC 17025:2017

ull, without the written approval of the lab. This report is for informational purposes only and should not be used to dia les and batches indicated. Results are reported on an "as received" basis, unless indicated otherwise. amples were included in the performance of these analyses and met the acceptance criteria for ISO/IEC Regulations *This report shall not be reproduced except in full, without the written approval of 1 prevent any disease. Results are only for samples and batches indicated. Results All required LQC (Laboratory Quality Control) samples were included in the perfor